

### About this Course

### Course Objective

This course is intended to provide a practical introduction to Finite Element Analysis (FEA) based Level 3 Fitness-for-Service (FFS) assessment of pressurized components using Abaqus software.

The main objectives of the course are:

- Introduce essential skills to use Abaqus/CAE to create FEA models of commonly encountered pressurized components/sub-components.
- 2. Introduce FFS assessment procedures per API 579-1/ASME FFS-1 with special reference to Level 3 stress analysis.
- 3. Introduce Level 3 FFS assessment techniques using Abaqus/CAE through practical examples such as vessel with local metal loss.

As part of the training, an Abaqus plugin will be available, at no cost, to map thickness data from inspection onto the FEA model.

### Description

The following SIMULIA products are covered by this course: Abaqus/CAE, Abaqus/Standard.

This course covers the following topics:

- Linear and nonlinear structural analysis
- Material models: linear elasticity and metal plasticity
- Loads and constraints
- Creating, submitting and monitoring analysis jobs
- Viewing simulation results
- FFS assessment procedures
- FEA base Level 3 assessment
- Practical examples showing Level 3 assessment
- Utilizing thickness mapping plugin to model local metal loss

This course is divided into lectures, demonstrations, and workshops.

The course's workshops are integral to the training. They are designed to reinforce concepts presented during the lectures and demonstrations. They are intended to provide users with the experience of running and trouble-shooting actual Abaqus analyses.



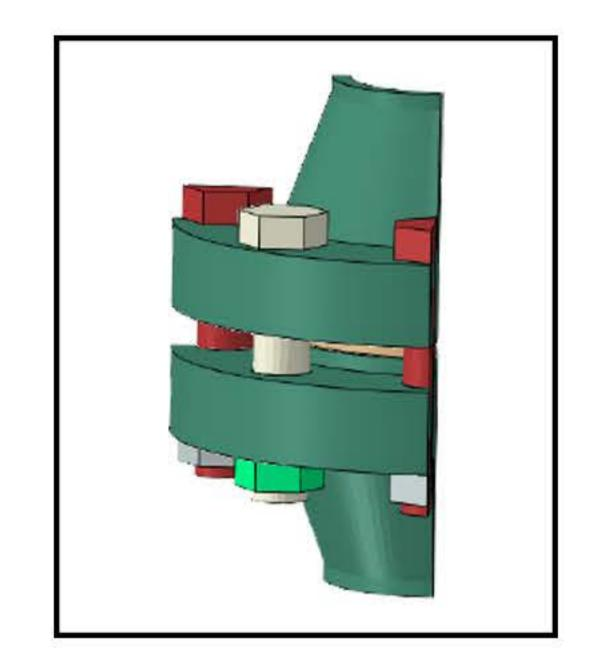
None


#### **Target Audience**

FFS Engineers, Equipment Reliability Engineers, Welding Engineers, Operations Personnel, Process Engineers, Project Managers, HSEQ Personnel

#### **Duration**

2 days





## Day 1

Lesson 1 Overview of Abaqus

Lesson 2 Introduction to Abaqus/CAE - Part I

Workshop 1 Modeling of a vertical tower

Lesson 3 Introduction to Abaqus/CAE - Part II

Workshop 2 Modeling of a flange joint

Lesson 4 Introduction to Abaqus/CAE - Part III

Workshop 3 Analysis of a vertical tower with

Lesson 5 Overview of Abaqus solvers

Workshop 4 Analysis of flange connection

vacuum rings

## Day 2

Lesson 6 Overview of Fitness-for-Service

analyses

Lesson 7 Applying loads in a Simulation

Workshop 5 Modeling and analysis of

spherical storage vessel

Lesson 8 Analysis of metal loss

Workshop 6 Modeling and analysis of

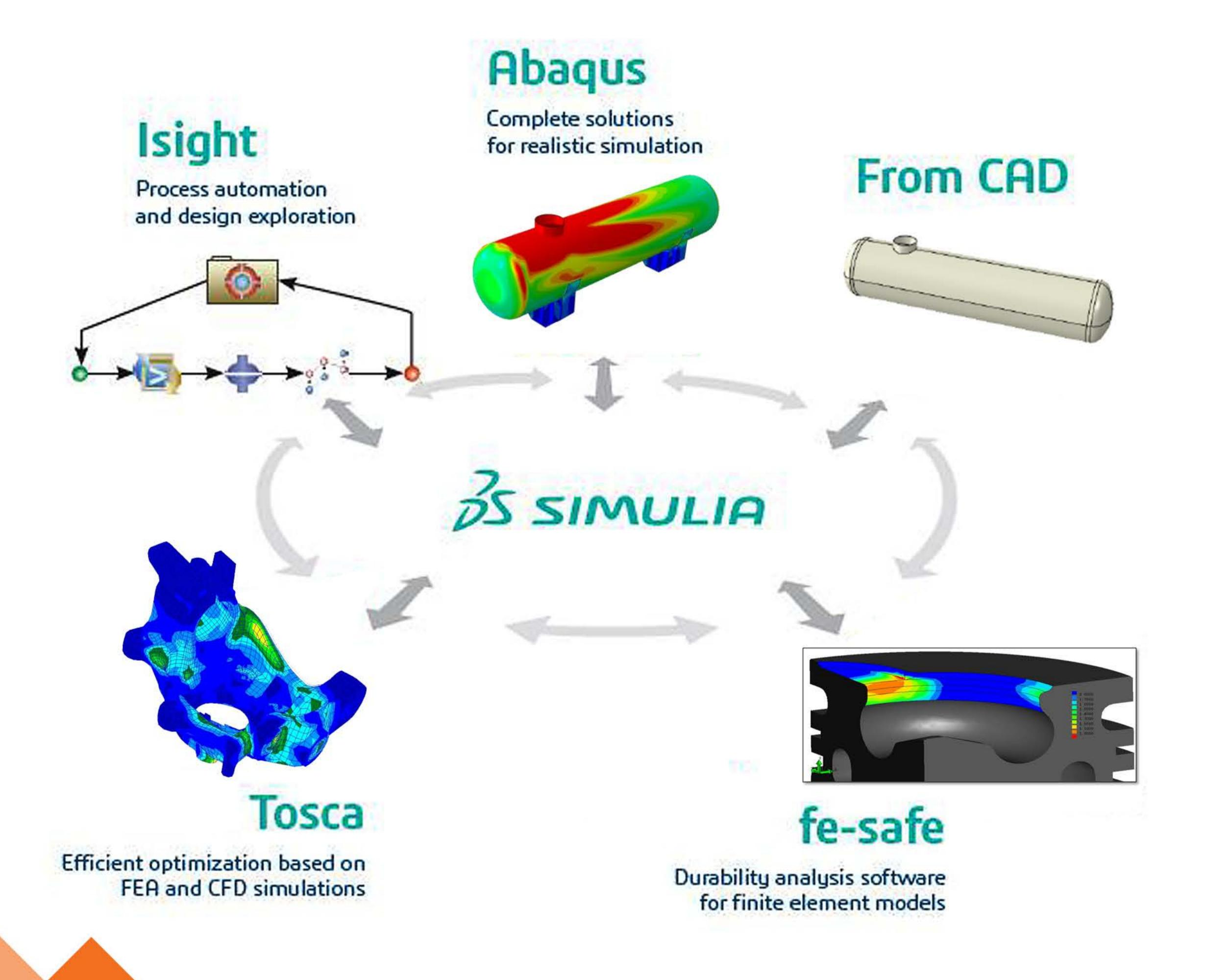
horizontal vessel

Lesson 9 Analysis of a flange connection

Workshop 7 Limit load of a heat exchanger

### SIMULIA

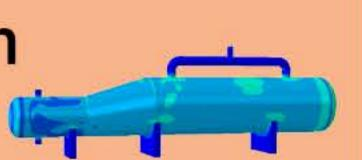
- SIMULIA is the Dassault Systèmes brand for Realistic Simulation solutions
- Portfolio of established, best-in-class products
  - Abaqus, Isight, Tosca, fe-safe
  - All using a common extended licensing pool



### SIMULIA's Power of the Portfolio

### Abaqus

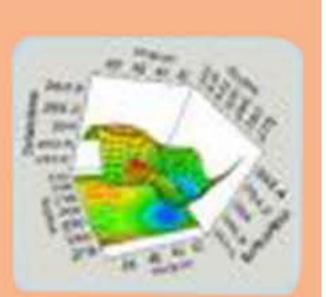
- Routine and Advanced Simulation
- Linear and Nonlinear, Static and Dynamic
- Fluid, Thermal, Electrical, Acoustics
- Extended Physics through Co-simulation
- Model Preparation and Visualization



FE Simulation for Assessment
of In-service Equipment
Plastic Collapse, Local
Failure, Failure from Cyclic Loading,
and Collapse from Buckling

Isight

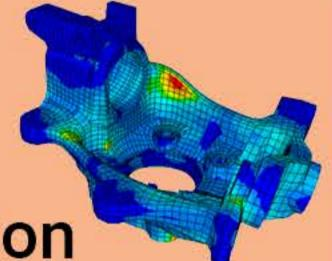
- Process Integration
- Design Optimization
- Parametric Optimization
- Six Sigma and Design of Experiments



Material Calibration
Workflow Automation
Design Exploration

Tosca


- Non-Parametric Optimization
- Structural & Fluid Flow Optimization
- Topology, Sizing, Shape, Bead Optimization



Conceptual/Detailed Design Weight, Stiffness, Stress Pressure Loss Reduction

fe-safe

- Durability Simulation
- Low Cycle & High Cycle Fatigue
- Weld, High Temperature, Non-metallics



Safety Factors
Creep-Fatigue Interaction
Weld Fatigue

### Join the SIMULIA Community!

How can you maximize the robust technology of Abaqus FEA and Isight? Connect with peers to share knowledge and get technical insights



# S SIMULIA

#### Let the SIMULIA Learning Community be Your Portal to 21st Century Innovation

Discover new ways to explore how to leverage realistic simulation to drive product innovation. Join the thousands of Abaqus and Isight users who are already gaining valuable knowledge from the SIMULIA Learning Community.

For more information and registration, visit 3ds.com/simulia-learning.
Connect. Share. Spark Innovation.



DASSAULT | The 3DEXPERIENCE Company

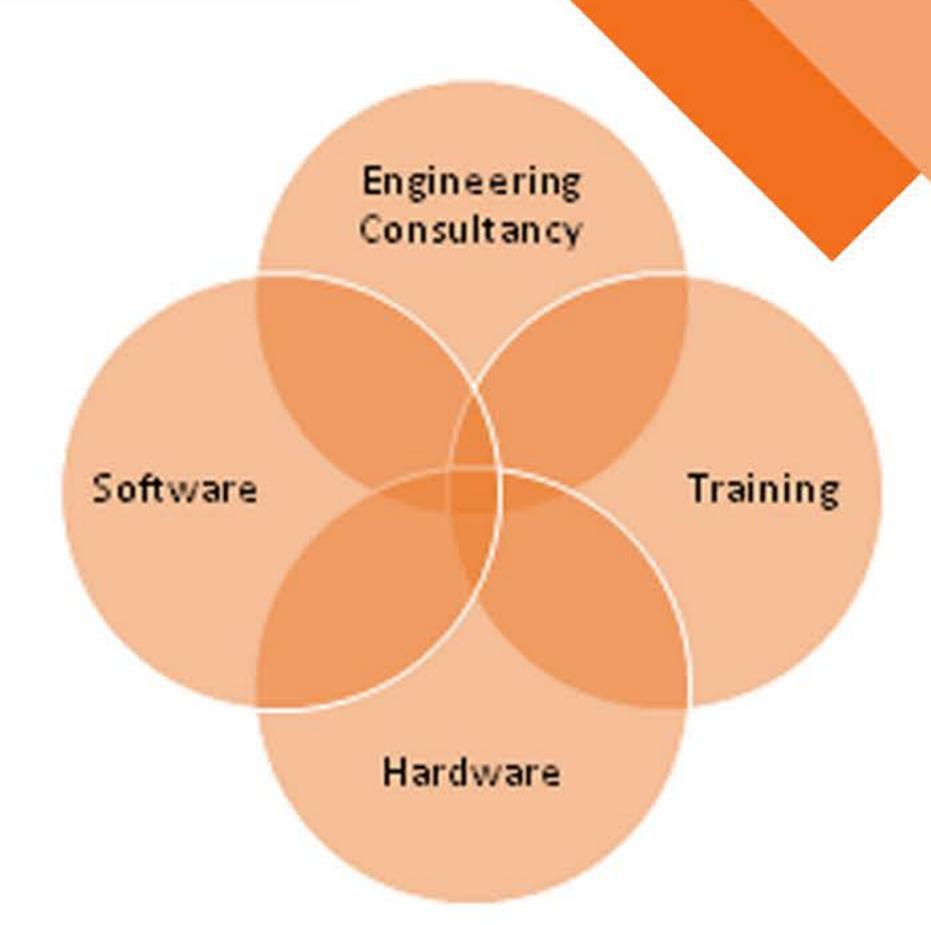
© 2013 Dassault Systemes. All rights rereved

Go to www.3ds.com/slc to log in or join!

## VIAS - Company Overview

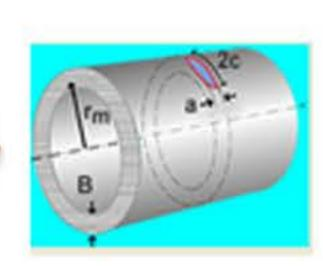
VIAS provides integrated, innovative and cost-effective engineering & software solutions.

Our objective is to prevent repetitive design-related business interruptions and to provide cost-effective, quick and safer designs with an experienced engineering team.



#### FFS Capabilities

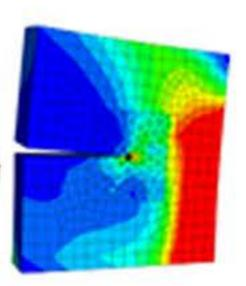
Combined Fatigue & Fracture Assessment (ECA)

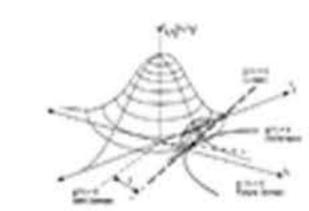




FEA Based Damage Assessment (API 579 Level 3)


FEA Based Fracture Integrity Assessment

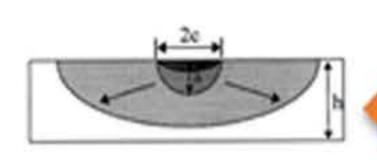




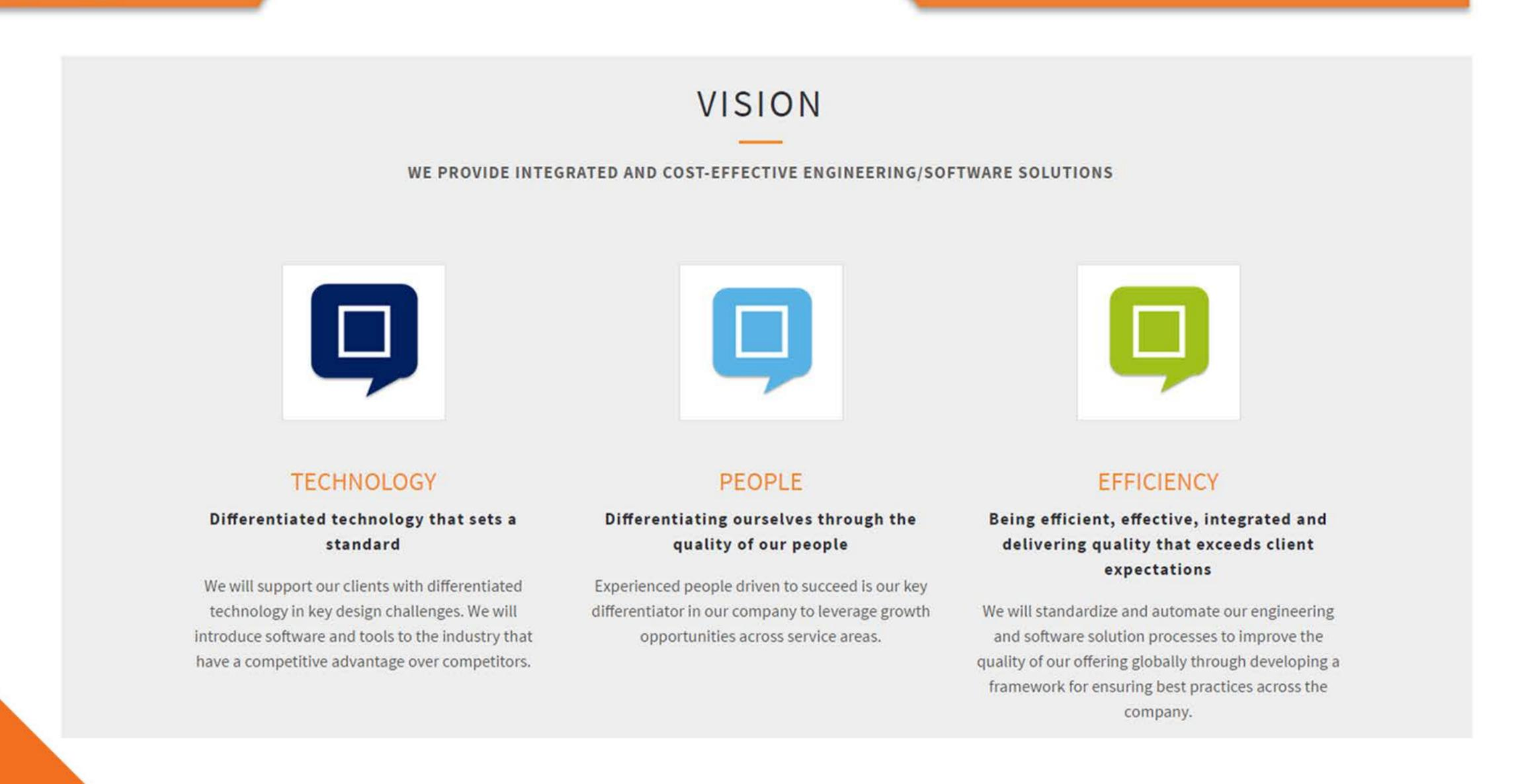
Probabilistic Fracture Mechanics

Material Testing,
Corrosion
Assessment (CTOD,
J-R, K<sub>IC</sub>, J<sub>IC</sub>)





Remaining Life Assessment (RLA)



## VIAS Training Solutions

We offer training services in our facility in Houston and also at client locations. Please visit www.viascorp.com to see our full course portfolio.

As an authorized education partner of Dassault Systèmes, we offer Abaqus SIMULIA training courses either in house or at our client's facility.

VIAS provides engineering and software solutions to Engineering Process and Utilities, Aerospace, Life Sciences, High Tech, Consumer Packaged Goods, and the Marine and Offshore industries.



Please note that the hours completed in this course can be counted towards Professional Development Hours. Upon completion of the course, certificates will be issued to all attendees. We welcome participants from all technical and industrial backgrounds. Depending on your level of expertise, we can offer both introductory or advanced level courses.

NOW OFFERING: 50% discount on the course price to students and professionals who are currently between jobs.

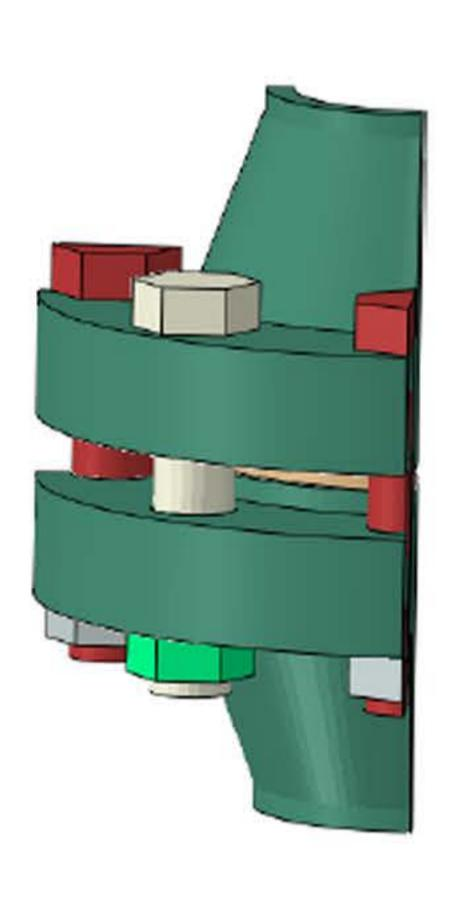
Below is the list of upcoming training courses scheduled from June to August. Please send us an e-mail at training@viascorp.com if you have any questions. We can also customize our schedule to fit your training needs and availability.

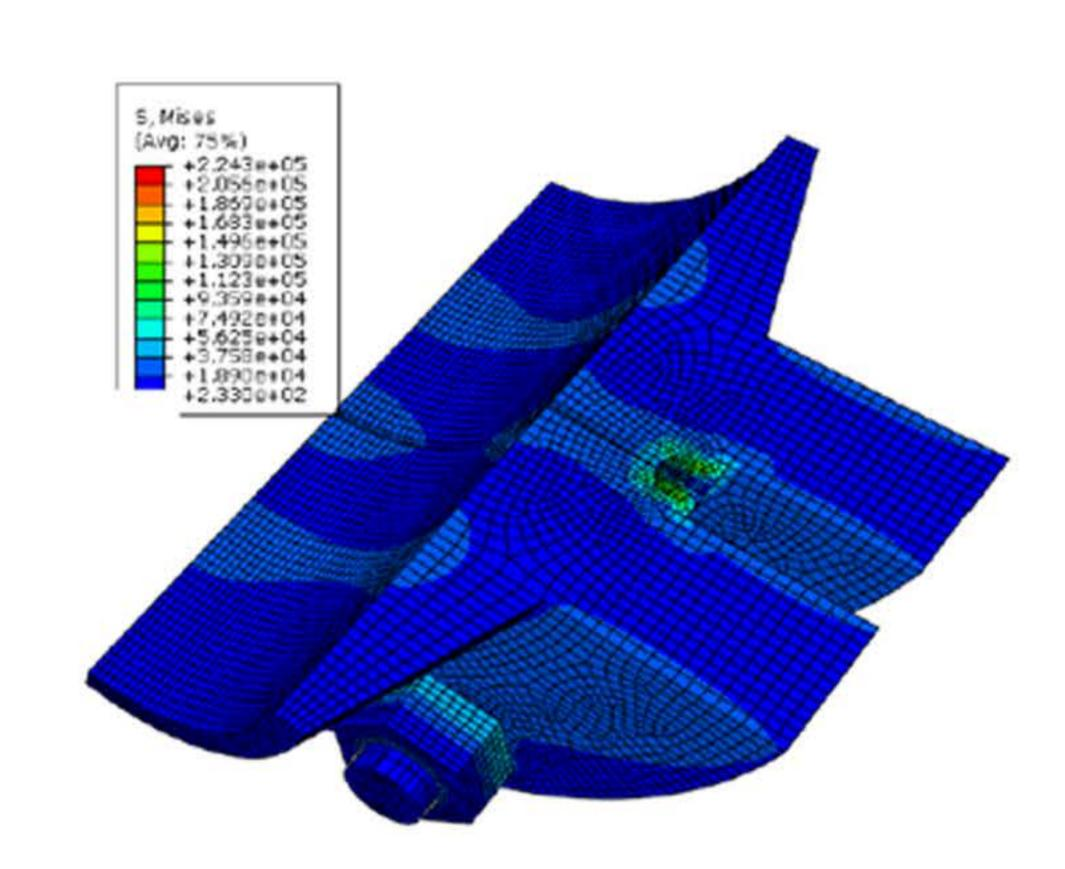
Date	Topic
June 6-10, 2016	Introduction To Abaqus
June 13-14, 2016	Introduction to Abaqus/CAE
June 27–28, 2016	Introduction to Abaqus Scripting
June 29–30, 2016	FSI Simulation Using Abaqus and Third-party CFD Codes
July 18-19, 2016	Introduction to Abaqus/CFD
July 20-22, 2016	Modeling Fracture and Failure with Abaqus
August 11–12, 2016	API 579 Based Level 3 FFS Assessment Using Abaqus/CAE
August 15-16, 2016	Introduction to Abaqus/CAE
August 22-23, 2016	Introduction to fe-safe
August 29-30, 2016	Introduction to Abaqus Scripting

# COURSE HIGHLIGHTS (1/3)

### Modeling and Analysis of a Flange Connection


- · Modeling of a bolted flange connection including top flange, bottom flange, bolts, nuts, and a gasket
- Performing of FEA to predict response after applying bolt loading and internal pressure





### Modeling and Analysis of a Spherical Vessel


- Modeling of a storage spherical vessel
- Performing static stress analysis with weight of the contents and internal pressure




# COURSE HIGHLIGHTS (2/3)

### Modeling and Analysis of a Horizontal Vessel

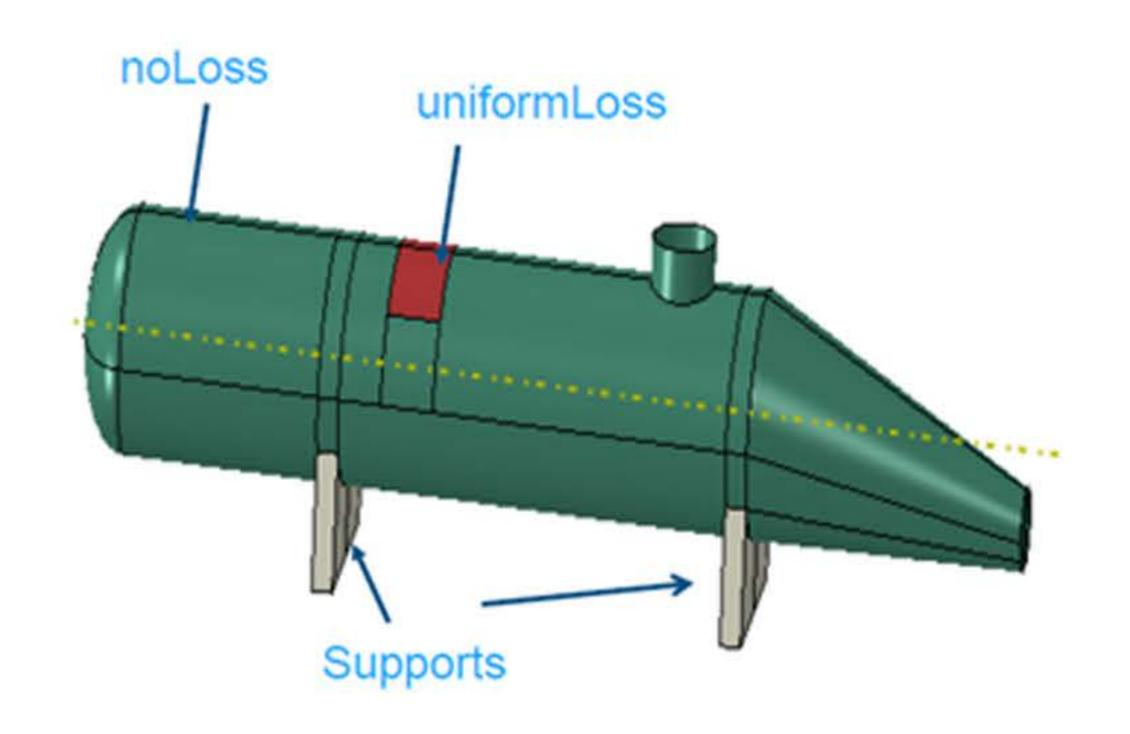
- Modeling of a horizontal vessel including the nozzle and saddle supports
- Performing static stress analysis with weight of the internal fluids
- Performing buckling analysis when the vessel is empty

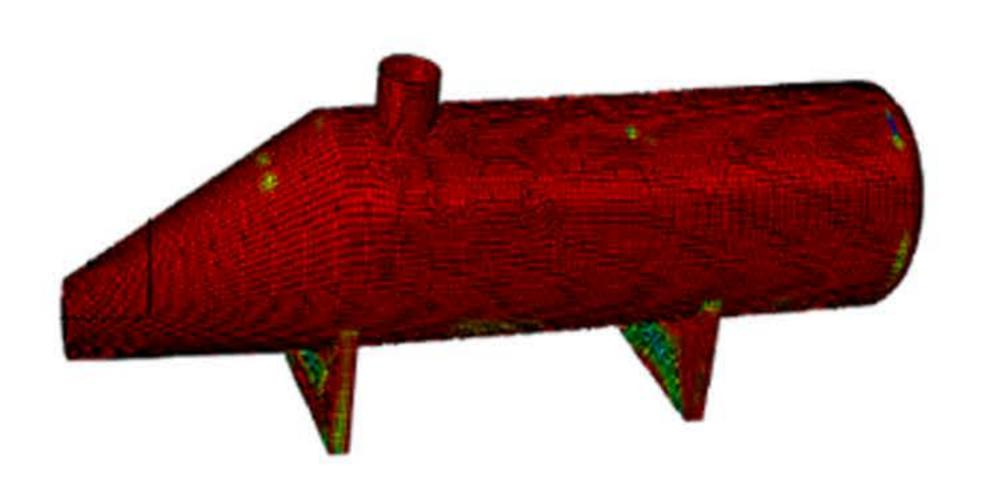




#### Modeling and Limit Load Analysis of a Heat Exchanger

- Modeling of a heat exchanger including the nozzle, the thickness loss region and supports
- Performing limit load prediction analysis with uniform corrosion
- Performing limit load prediction analysis with thickness data

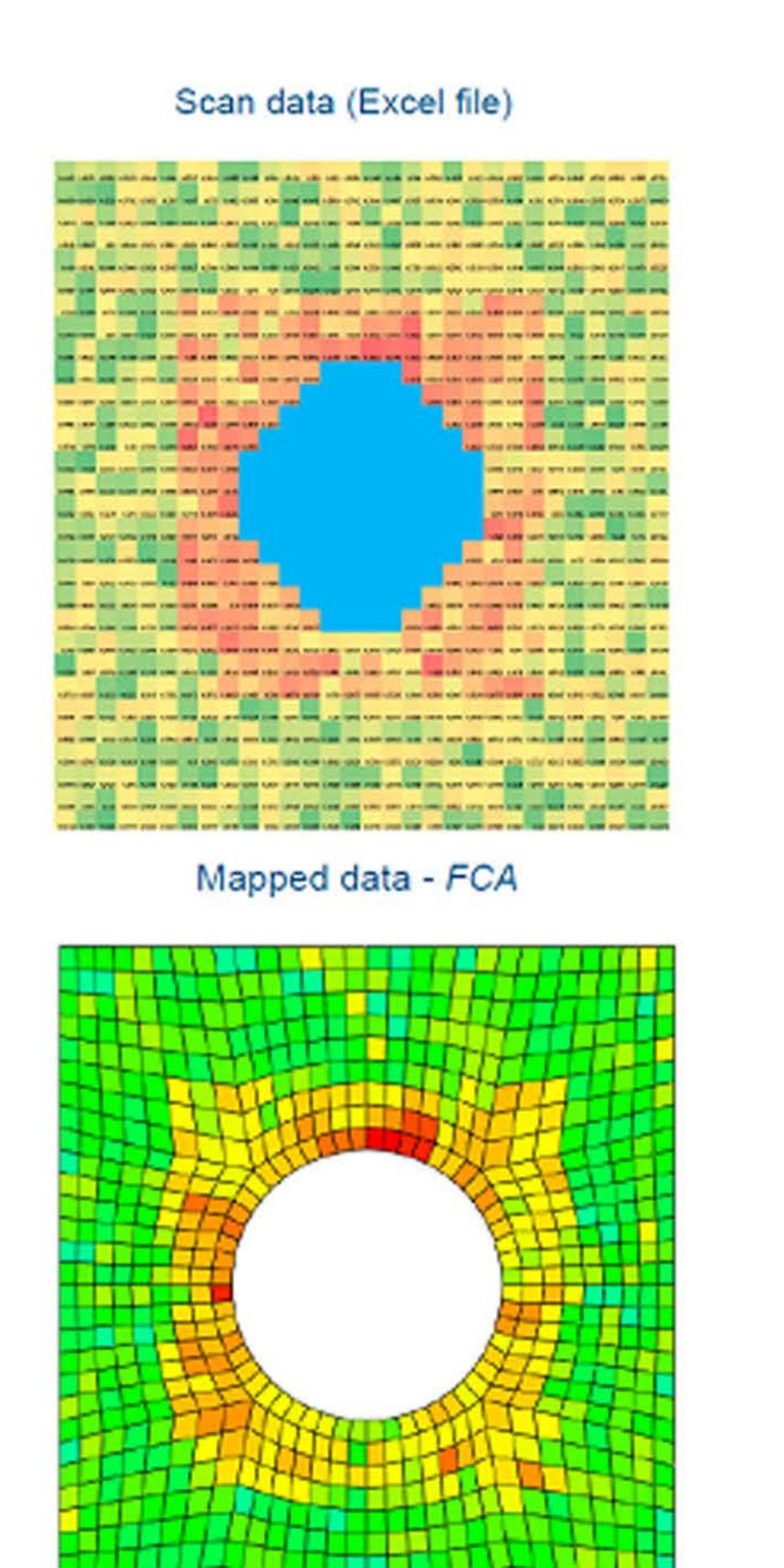


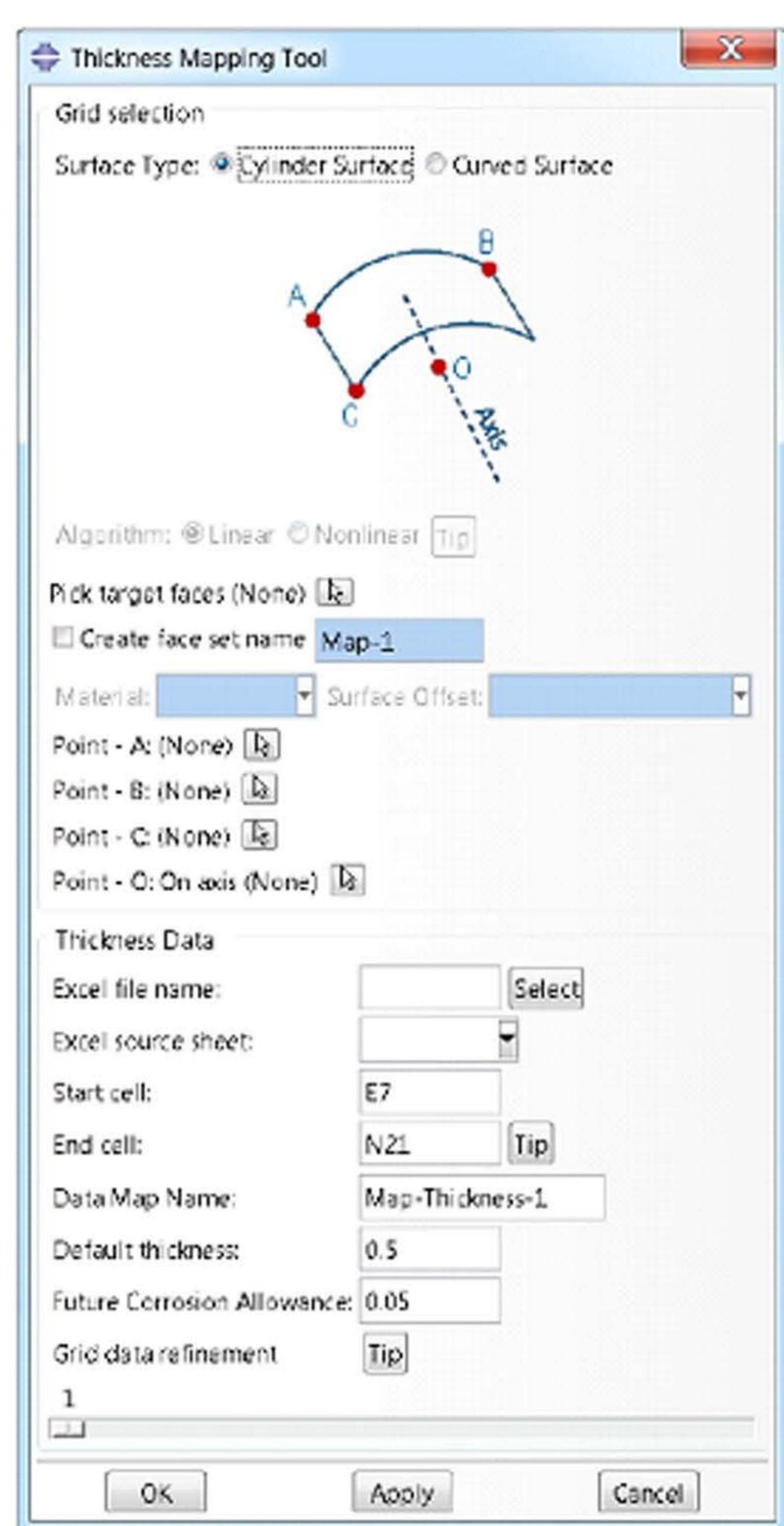


# COURSE HIGHLIGHTS (3/3)

### Thickness mapping plugin tool using Abaqus/CAE

A plugin tool was developed to assess a structure with loss of thickness due to corrosion by mapping thickness data onto a shell element model.





For post-processing, the plugin will plot the STH output on a curved surface to verify the thickness mapping.

### FREE ABAQUS SUPPORT DAYS by VIAS



#### SHARE YOUR SIMULATION RELATED PROBLEMS - WE CAN TROUBLESHOOT!!!

#### Houston Office or Online

Virtual Integrated Analytics Solutions (VIAS), a Dassault Systèmes SIMULIA (Abaqus) Partner, is happy to offer free Abaqus Support Days at our office or online on the first Friday of each month.

This is an excellent way to learn about Abaqus, Isight, fe-safe, and Tosca capabilities from our in-house experts. Please share your general simulation related problems and we can help you to troubleshoot them. You can visit our office or schedule a video conference online. We can also suggest the best methodology to speed up your Abaqus analysis.


We recently launched our SIMULIA training courses. As an official education partner of Dassault Systèmes, we are offering SIMULIA Abaqus training courses either at your facility or in our training room. We welcome participants from all kinds of backgrounds and levels of expertise to attend our training courses. For details please check our Training Calendar at www.viascorp.com.

VIAS can also help you with your FEA software purchase(s) and FEA/CFD/Multiphysics consulting needs. Our engineers have an average of 15 years of experience using different simulation software in various industries.

Please send us an e-mail at support@viascorp.com to schedule a time and we will be ready to support you with our Abaqus expertise.



1400 Broadfield Blvd #325 Houston, TX 77084



### Legal Notices

The software described in this documentation is available only under license from Dassault Systèmes or its subsidiaries and may be used or reproduced only in accordance with the terms of such license.

This documentation and the software described in this documentation are subject to change without prior notice.

Dassault Systèmes, its subsidiaries, and VIAS Inc. shall not be responsible for the consequences of any errors or omissions that may appear in this documentation.

No part of this documentation may be reproduced or distributed in any form without prior written permission of Dassault Systèmes, its subsidiaries, or VIAS Inc.

© VIAS Inc., 2016